### www.samsondoors.co.uk

# **SECEUROGUARD TECHNICAL GUIDE**

CI/SfB (31.5) (31.5) September 2004

2







# RETRACTABLE SECURITY GATES SECEUR GUARD™



(0800) 328 6250

# SeceuroGuard 1001 Insurance Approved **Retractable Security Gates**

# SECEUR<sup>®</sup>GUARD<sup>™</sup> 1001

### **INSURANCE APPROVED**

The SeceuroGuard 1001 Retractable Security Gate offers an outstanding mix of security with the elegance of the lattice style design. The SeceuroGuard 1001 is SWS's Insurance Approved design. Approval has been gained as a result of independent testing to Loss Prevention Standard (LPS) 1175 Security Rating Classification 1. The remainder of this section covers the background to what this approval and rating means in practical terms.

#### THE GUESSWORK FROM PRODUCT REMOVING **EVALUATION AND SELECTION**

How can you know which products are truly resistant to physical attack? Appearance may suggest security, but can you be sure that a device does not contain a design flaw that will allow rapid access to the ingenious burglar? Specifiers, end-users, the police and insurers are increasingly demanding physical security products that carry an independent stamp of compliance and quality assurance.

## **TESTED AND APPROVED TO LPS 1175**

The Loss Prevention Certification Board (LPCB), the UK's leading independent certification body for fire and security products, operates an approval scheme to LPS 1175. Approval and certification is based on the testing of a product's performance and the manufacturer's quality management systems being in accordance with ISO 9002. Installation procedures are also defined to a high standard, ensuring the product performance is not compromised by sub-standard installation. These specialist products should only be attached to structurally sound openings such as masonry, brick, steel or timber, moreover the type and frequency of fixings required is very precise. LPS 1175 is the only meaningful benchmark for gauging actual resistance in the face of a determined attack.

Passing the test regime is a tough and lengthy process that has been successfully completed by the SeceuroGuard 1001. Under the stringent conditions of a comprehensive test regime, SeceuroGuard 1001 is subjected to a variety of assaults from equipment commonly used for vandalism and breaking and entering, in order to ascertain its burglary resistance to physical attack.

LPCB approval and certification gives assurance of the SeceuroGuard 1001's construction and consistent performance to an internationally recognised standard

#### Take the guesswork out of product selection - use tested and approved products from SWS.

### THE POLICE PREFERRED SPECIFICATION

As a further reinforcement of the products performance, the SeceuroGuard 1001 retractable security gate has successfully undergone Secured by Design evaluation and is able to display the "Police Preferred Specification" mark. Secured by Design identifies technical standards and evaluations which test the competence of security products and their resistance to criminal attack. The tests and evaluations are carried out by UKAS approved test houses





SeceuroGuard 1001 undergoing a simulated attack test













SeceuroGuard 1001 Security Gates - excellent security with vision, fixed here behind a window arch.

#### **SECEUROGUARD 1001**

The SeceuroGuard retractable security gate system combines a classic appearance with effective protection, ideal for home or workplace. The high security 1001 has added structural strength from a specially designed lattice assembly system using high patented grade steel inter-screws.

The system can be fitted to the face or reveal of a window or door aperture and can be specified in a single or double-sash configuration. Where a clear, safe walk through is required SeceuroGuard's bottom track can, as an optional extra, be made to fold up

#### FOR RESIDENTIAL PREMISES

In high risk areas or simply for added peace of mind, the SeceuroGuard 1001 is an excellent choice for home protection. With added structural strength combined with many of the features of the SeceuroGuard 1000, the SeceuroGuard 1001 offers stylish, unobtrusive security alongside potential insurance premium benefits.

















Folding Bottom Track Option







FOR RETAIL PREMISES

The added security and strength of the insurance approved SeceuroGuard 1001 offers effective protection of high value stock in window and store displays. Combining many of the features of the SeceuroGuard 1000 with increased structural strength and, in most cases, 4 point locking, the SeceuroGuard 1001 has optional folding bottom tracks to allow unrestricted access through doorways when the gates are open and compact sashes which fold neatly to the side giving unobscured visibility of window displays.

#### FOR BUSINESS PREMISES

Businesses in vulnerable locations or premises containing valuable equipment are often targeted by criminals. Either on an insurance company's recommendation, or to pre-empt future attack, the insurance approved SeceuroGuard 1001 is the perfect choice. Offering enhanced strength and security with minimal obstruction to visibility and natural light even when the gates are in the closed position, premises and staff are protected with no detraction to the appearance of the office environment.

#### **SECEUROGUARD 1001**

HIGH PERFORMANCE SECURITY, NO SACRIFICE IN APPEARANCE

- Strong Made from galvanised steel with a patented fixing system
- Versatile Custom built for almost any opening, gates fit internally in either the window reveal or around the opening in either single or double-sash configuration
- Ease of use Smooth top running operation with an option of a folding bottom track to leave doorways unobstructed
- Secure Multi-point locking (4 point in most cases, with three point on smaller gates) operating from a single key which is out of view of potential attackers whist remaining easy to operate from either side
- High quality maintenance free finish Supplied in high quality white powder coated finish as standard. Optional colours are available from stock
- A floating sash version is available
- A fixed frame version is available when retraction of the gate is not required

When extra security and strength is needed, SeceuroGuard 1001 is the insurance approved option. Stylish, yet deceptively strong, unobtrusive, essentially maintenance free and easy to use, the SeceuroGuard 1001 offers LPCB certified and approved protection.

3

# SeceuroGuard 1000 Retractable Security Gates

# SECEUR<sup>®</sup>GUARD<sup>™</sup> 1000

#### AN EFFECTIVE BARRIER AND DETERRENT TO CRIME

The SeceuroGuard Retractable Security Gate system is a stylish solution for protecting windows and doors. The SeceuroGuard 1000, the standard design, offers security combined with through-vision.

When protection is needed, SeceuroGuard 1000 acts as a visible deterrent to would be intruders who, should they persist, will meet with an effective barrier to entry. When not in use, SeceuroGuard 1000 is unobtrusive and compact. The sashes fold neatly to the side, out of sight behind curtains or vertical blinds, with the option of fold away bottom tracks to leave openings unrestricted.

Reliable, quick and easy to use, maintenance free with multi point locking and galvanised for corrosion resistance, the SeceuroGuard 1000 offers effective yet flexible security.



Security and deterrent



to the side, the gates are concealed behind the curtains when open

#### **MATCHING STYLE WITH STRENGTH**

#### FOR RESIDENTIAL PREMISES

Elegant good looks with a heart of steel - the SeceuroGuard 1000 Retractable Security Gate System combines a classic appearance with strength, making it an ideal security choice for the home.

Designed to keep intruders out while letting maximum light in, they are perfect for patio doors, French windows and any other vulnerable ground floor doors or windows. Gates can be left locked with doors open to provide ventilation without loss of security.

When not in use these retractable gates are surprisingly unobtrusive. Fitted to the door or window surround, they can disappear neatly behind curtains and a pelmet can be used to conceal the top track.

The gates offer the option to remove the bottom guide track from the opening and sashes may be hinged to swing to the side at  $90^{\circ}$  or up to  $270^{\circ}$  leaving French windows and doorways free from obstruction. (The hinge aside option requires a folding bottom track).

Essentially maintenance free, each SeceuroGuard 1000 is available in a range of powder coated colour options to complement your decor, and can also be supplied with optional decorative 'S' Profile lattices.





Excellent light levels when closed

#### **VISIBLE DETERRENT, VISIBLE STOCK**

#### FOR RETAIL PREMISES

Installed inside a shop window, SeceuroGuard 1000 retractable gates deliver an exceptionally strong yet aesthetically appealing barrier against intruders, which allows merchandise to be displayed safely, 24 hours a day. Products stay on display with unrestricted visibility and yet remain protected.

Fitted at the rear of a window display, retractable gates also effectively create an attractive backdrop whilst protecting the shop's interior. The window display view remains totally uninterrupted whilst the gate is accessible for easy operation.


SeceuroGuard 1000 retractable gates are safe, easy to handle, smooth and quiet to operate. They hang from a top track with a guide track at the base which, as an optional extra, can be supplied to quickly fold up when not required, leaving shop entrances free from obstruction and aid disabled access.

Being fully retractable, when not required, each sash can be folded neatly in the open position away from the door or window openings. Optionally, gates may be hinged to swing away from the opening at 90° or up to 270° to provide a completely clear opening (hinge aside option requires a folding bottom track).





Standard 'X' Lattice





Optional Folding Bottom Track



The hinge aside option ensures a totally clear view (The hinge aside option requires a folding bottom track)





Perfect for protecting vulnerable patio doors



Slide the sash aside for an uninterrupted view

Protecting valuable stock

#### **SECURE YET UNOBTRUSIVE**

#### FOR COMMERCIAL PREMISES

RIGAISAISAI

Allowing maximum natural light into commercial premises, retractable gates fold to the sides of the window reveal when not required and can be concealed neatly behind vertical blinds to create a secure but pleasant working environment.

Office premises, staff and equipment are safely protected by an exceptionally strong security barrier, manufactured from pre-galvanised rolled steel with multi point locking from a single key.

Offering security features which are particularly important on vulnerable ground floor windows and doors, the SeceuroGuard 1000 ensures excellent barrier security. Whilst the top hung ultra-smooth carrier system and nylon coated steel bearings also ensure it is quick and easy to open and close.

SeceuroGuard 1000 is essentially maintenance free and available in a broad range of optional powder coated colours to complement corporate styling.

### **SECEUROGUARD 1000**

#### **CLEAR BENEFITS**

Essentially maintenance free with a wide range of colour options and a choice of lattice styles, classic appearance and convenience combine with the high levels of protection.

- Strong security barrier and deterrent
- Galvanised for corrosion resistance and powder coated
- Fully retractable system
- Excellent through-vision and ventilation when locked
- Multi-point locking (2 point) from a single key
  Smooth running carrier system ensures quick and easy operation
- Custom built for almost any opening
- An unlimited width can be accommodated in sections
- A floating sash version is available

• A fixed frame version is available when retraction of the gate is not required Exceptionally strong, yet unobtrusive and stylish, the SeceuroGuard 1000 will transform the way you protect your property.

5

# Specification

**GENERAL ARRANGEMENT** 

7 Overlapped locking profiles 8 Optional folding bottom track

screws (patented).

The validity of the

LPCB certification is

security gate being

contingent upon each

installed in accordance

with the requirements

of LPS 1175.

1 Top hung on nylon coated steel bearings 2 All galvanised steel construction 3 Powder coating in a range of colours 4 Fits within or around the reveal

5 4 point locking from a single key with the lock mechanism shielded by a steel plate 6 Strong steel lattice with smooth durable finish

9 The 1001 has a specially designed lattice assembly system utilising high grade steel



### **PROPERTY PROTECTION SYSTEMS**

# SECEUR<sup>®</sup> GUARD<sup>™</sup> 1001 Insurance Approved Specification

**1001 INSTALLATION CRITERIA** 

Min fixing distance from edge of reveal

Max fixing distance from any corner

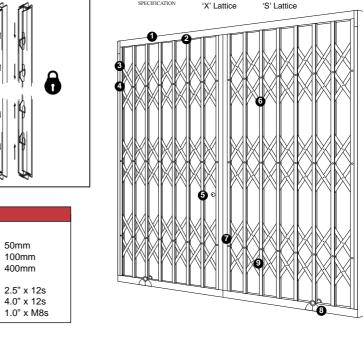
Max distance between fixing

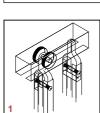
Reveal or face installation

All fixing heads spoiled:



'S' Lattice



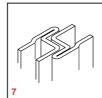




Masonry

Wood

Steel





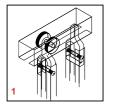


Note - All approved gates carry a label detailing the manufacturer, test standard and rating.

## SECEUR<sup>®</sup>GUARD<sup>™</sup> 1000 Specification

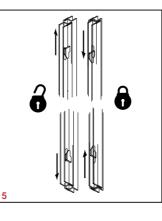
### **GENERAL ARRANGEMENT**

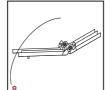
- 1 Top hung on nylon coated steel bearings
- 2 All galvanised steel construction
- 3 Powder coating in a range of colours
- 4 Fits within or around the reveal
- 5 Multi-point locking from single key 2 point
- 6 Strong steel lattice with smooth durable finish
- 7 Overlapped locking profiles
- 8 Optional folding bottom track
- 9 Steel riveted lattice assembly system.

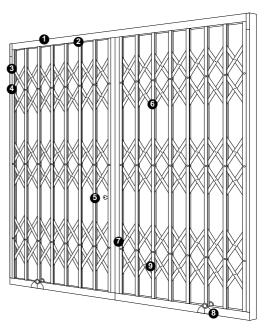




- - -







	SINCL	E SASH	DOUR	E SASH	
OVERALL	SINGLE	CLEAR	DOUBLE	E SASH CLEAR	
GATE	SASH	OPENING	SASH PER	OPENIN	
WIDTH 'A'	BUNCH 'B'	WIDTH 'C'	BUNCH 'D'	WIDTH 'E'	
		mm	mm		
mm	mm	111111	11011	mm	
500	135	315			
600	135	415			
700	150	500			
800	165	585			
900	180	670			
1000	180	770	135	730	
1100	195	855	135	830	
1200	210	940	150	900	
1300	225	1025	150	1000	
1400	225	1125	150	1100	
1500	240	1210	165	1170	
1600	255	1295	165	1270	
1700	270	1380	180	1340	
1800	285	1465	180	1440	
1900	285	1565	180	1540	
2000	300	1650	195	1610	
2100	315	1735	195	1710	
2200	330	1820	195	1810	
2300	330	1920	210	1880	
2400	345	2005	210	1980	
2500	360	2090	225	2050	
2600	375	2175	225	2150	
2700	375	2275	225	2250	
2800	390	2360	240	2320	
2900	405	2445	240	2420	
3000	420	2530	255	2490	
3100	435	2615	255	2590	
3200	435	2715	255	2690	
3300	450	2800	270	2760	
3400	465	2885	270	2860	
3500	480	2970	270	2960	
3600	480	3070	285	3030	
3700	495	3155	285	3130	
3800	510	3240	300	3200	
3900	525	3325	300	3300	
4000	525	3425	300	3400	
4100	540	3510	315	3470	
4200	555	3595	315	3570	
4300	570	3680	330	3640	
4400	585	3765	330	3740	
4500	585	3865	330	3840	
4600	600	3950	345	3910	
4700	615	4035	345	4010	
4800	630	4120	345	4110	
4900	630	4220	360	4180	
5000	645	4305	360	4280	
5100	660	4390	375	4350	
5200	675	4475	375	4450	
5300	675	4575	375	4550	
5400	690	4660	390	4620	
5500	705	4745	390	4720	
5600	720	4830	405	4790	
5700	735	4915	405	4890	
5800	735	5015	405	4990	
5900	750	5100	420	5060	

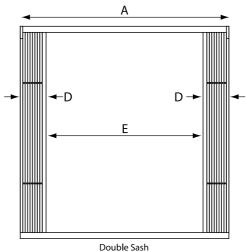
**Please note:** The clear opening widths detailed above apply to retractable gates with fixed tracks. If the gate requires folding bottom tracks or the hinge aside option (with or without folding bottom tracks) you will need to add 60mm per bunch to the bunch sizes above.

\*Please ask for details on widths greater than 6m

#### SECURITY GATES BUNCH SIZES A Lock post Slam post C Note: All clear -B opening sizes for single sash gates allow for the slam post. For hinge Dowe aside gates the bunch Projection size is increased by a When Closed further 30mm per sash 25mm Retaining pin which protrudes from the lock post projects 30mm


Note: Folding tracks with a length of 600mm or more are supplied with a retaining pin as standard. This is located between 488mm and 568mm from the ground regardless of track length. The retaining pin projects 60mm beyond the lock post when the track is lowered and 30mm when raised. If the

width of the gate is greater than the height check that there will be sufficient room for the bottom track to fold up into.



Single Sash





**Uneven Sashes** On double sash gates, the sashes can be split with the majority opening to one side, useful where there is a preference or a limited space at one side of the aperture to accommodate the retracted sash.

SIZES												
1001				1000				WEIGHT	SASH JOINT	LOCK HOOKS		
Sizing	Single Sash	Double Sash		Sizing	Single Sash	Double Sash			Pickets			Number of lock
Min Width	500	1000		Min Width	350	700			- Tapped Plates		0 ( /	hooks available
Min Height	1000	1000		Min Height	500	500		19kgm <sup>2</sup>	M6x12		000+	2 (4 optional)
Max Width	3000	6000		Max Width	*3000	*6000			C/sunk Bolt		00-300	Fixed Panel
Max Height	3000	3000		Max Height	3500	3500			C/sunk Plates			

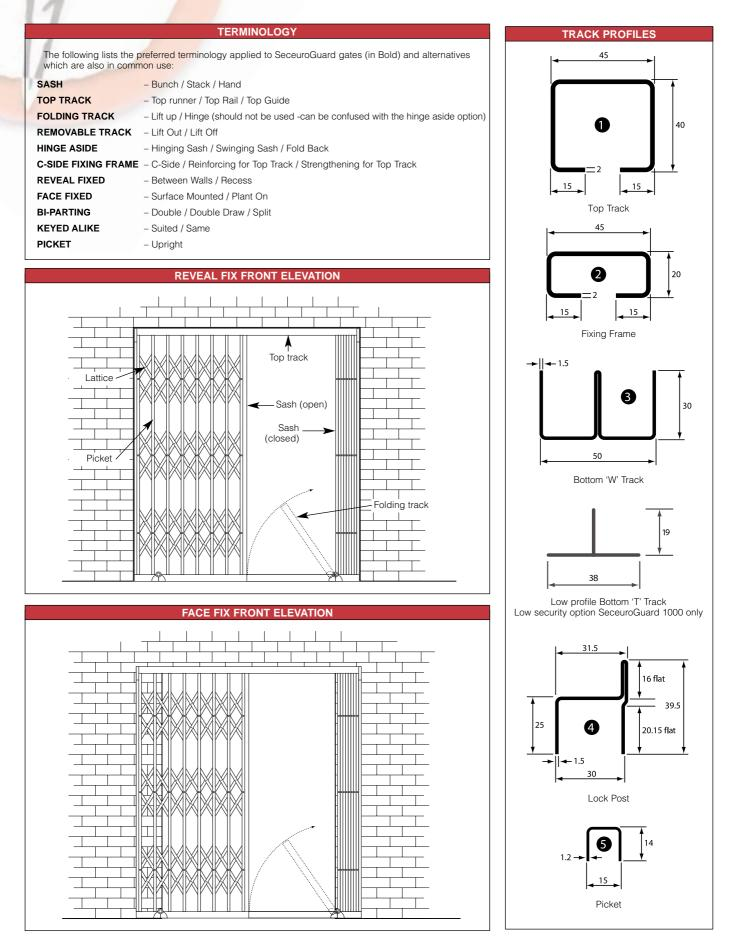
**\*NOTE: SeceuroGuard 1000** can accommodate an unlimited width with multiple sashes. Sashes are made in single pieces up to 2m wide. Larger sizes are made in sections for assembly on site, ensuring the weight of each section can be handled safely. Gates which are wider than 4m will be supplied with the top track in two pieces, the split will be in the middle. Where two split sashes meet two pickets are joined together using bolts and fixing plates supplied loose (see illustration above).

7


# **Specification**



## **PROPERTY PROTECTION SYSTEMS**



D 🛛 🔿 (

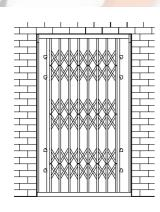


# Specification



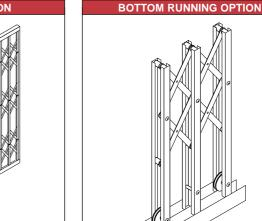
### PROPERTY PROTECTION SYSTEMS





Both the 1000 & 1001 can be supplied as a floating sash. With locking to both sides of the assembly, the gates are able to bunch to either side of the opening. The design facilitates easy cleaning of windows and can improve flexibility of access.

## FIXED SASH OPTION



The 1000 can be supplied as a bottom running version for applications where suitable fixing points are not available at the top of the installation or for very heavy gates.

STANDARD COLOUR OPTIONS

Both the 1000 & 1001 can be supplied as a

fixed sash when retraction is not a

alternative to fixed bars.

requirement. This is often used as an

Please note: the colours illustrated on this page are intended as a guide only. Reference should be made to an appropriate RAL or BS chart prior to ordering. Other RAL or BS colours are available, please ask for details.



D 🕗 🕗 🕗

